### How to Read a Graphic Novel

#### **Some Graphic Novel Basics**

- Graphic novels use text and pictures to present information
- Graphic novels use the same format as comic books
- Graphic novels differ from comics in that they usually contain stand-alone stories with complex plots

# Parts of a Graphic Novel

A graphic novel consists of:

cover and inside pages

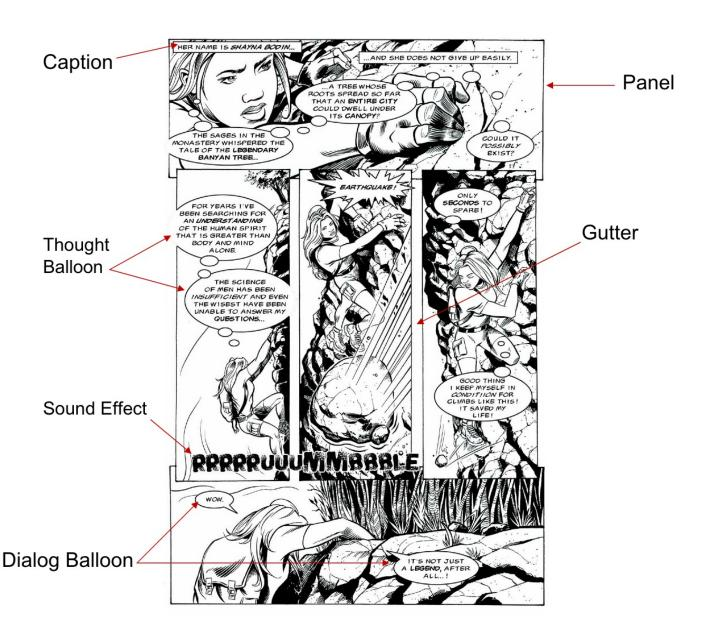




#### **A Graphic Novel Page**


Pages consist of a variety of elements:

- Panels squares or rectangles that contain a single scene
- Gutters space between panels
- Dialog Balloons contain communication between/among characters
- Thought Balloons contain a character's thoughts
- Captions contain information about a scene or character
- Sound Effects visual sound clues i.e., Wonk! Pow!




## How to Read a Graphic Novel Page

Graphic novels are read left to right, just like traditional texts



### **Dialog Balloons**

dialog balloons are read left to right or top to bottom as is appropriate.



Source: getgraphic.org (Check out their site for more information on reading graphic novels)